

KOBEL



sk 85MSR

107-

-

sk85NSR

Bucket capacity:
 0.22-0.28 m³

Engine power:
 53.7 kW/2,100 min⁻¹

Operating weight:
 8,400-8,800 kg

KOBELCO



Performance Design

SK85MSR of KOBELCO has realised a completely new value by harmonising PERFORMANCE – greater efficiency and productivity with an increased power and speed and DESIGN – operator-based operability and comfort, refusing to accept any compromises. In pursuit of unique and matchless machines which are unforgettable once you use them, KOBELCO will continue to rise to meet every challenge.

THE ULTIMATE IN SIMPLE AND ELEGANT DESIGN

Our pursuit of functional beauty and aesthetic sense produced a new interior design.

Jog dial

This jog dial integrates multiple functions to realise simple operations. Even with gloved hands, the operator can set various machine conditions without stress.

LED backlights

The switches and dials have LED backlights – they provide a bright, clear view in the dark and set a luxurious mood.





UNFORGETTABLE COMFORT

Air suspension seat

A GRAMMER seat is installed as standard equipment, which achieves excellent shock absorption and superior ride comfort.

2 Air conditioner blowing from the rear

Air is blown against the operator's waist and the back of their head, offering more comfortable operation.

S Lever angles allow for comfortable

operations

The operator can move the levers horizontally without twisting their wrist, which reduces the fatigue caused by the operations.



4 LED door light

The LED interior light automatically turns on when the door is opened or when the ignition is set to OFF. This ensures easy entry and exit at nighttime.





KOBELCO




A WIDER VIEW BRINGS A WIDER RANGE OF USE

10-inch colour monitor (the largest in the industry)


The easy-to-operate menu screen facilitates reading of important information. Images from the built-in cameras can be checked on the large screen, which helps secure safety. In addition, each icon has become easy to recognise. A password is required when starting the engine for greater security.



The right camera and rear camera (right side view mode)



The right camera and rear camera (straight view mode)





Right and rear cameras

Images from the right camera and rear camera are displayed together on the large colour monitor. The right camera view can be selected between the straight view mode and right side view mode. In addition, the bird's-eye view mode can also be selected. As an optional setting, the eagle eye view mode can also be selected.

SETTING MENU



Screen display linked with the jog dial operation

The jog dial can be operated as desired without causing stress. Turn the jog dial to the right or left to select an item and press the dial to confirm the selection.



EXPERIENCING A COMPETENT PERFORMANCE

Our high-power engine complies with STAGE V emission regulations

Compared to previous models, the engine output is significantly increased, which thereby shortens the digging cycle time remarkably. It attains high performances without reducing the speed even when heavy a load is applied or when travelling on a slope.



>>> Digging cycle time Shortened by

Model: YANMAR 4TNV98CT

Engine output

9% Increased by (Compared to the SK85MSR-3E model)

skoomsn 🗨 1

)%

(Compared to the SK85MSR-3E model)

Loaded boom lifting speed Increased by 38% (Compared to the SK85MSR-3E model) Arm digging spee Increased by 37% (Compared to the SK85MSR-3E model)



4

KOBELCO

Å

GREATER MULTI-FUNCTION CAPABILITIES

Attachment mode

The flow-rate modes of the bucket, breaker, nibbler, and rotating grapple are set before delivery, which allows you to start operating immediately. Mode settings for other attachments, such as the tilt rotator, can easily be added or changed.

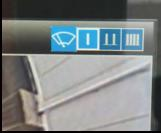
KOBELCO



CONVENIENT AND SENSIBLE EQUIPMENT



Console mount The console-integrated seat allows for comfortable operation.



Wiper adjustment function In addition to the intermittent wiper mode and continuous wiper mode, the one-time wiper mode was added.



USB port/12 V power outlet




Smartphone holder You can use the holder with your smartphone connected to the USB port.



Increased clearance between the upper body and the shoes

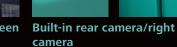


AM/FM Bluetooth® (hands-free) radio *"Bluetooth®" is a registered trademark of the Bluetooth SIG Inc.



The openable guard allows for easy maintenance.







Engine oil drain cock



SK 85MSR

Remote control fuel drain cock

GEOSCAN

Excavator Remote Monitoring System



Direct Access to Operational Status

Location Data

•Accurate location data can be obtained even from sites where communications are difficult.





Period : 11 Apr, 2015	to 10 May, 2015 📷	Search	
Type of Operation	Working Hrs		Ratio
Total Working Hrs		169 Hrs	100 %
Digging Hrs		72.2 Hrs	43 %
Traveling Hrs		18.3 Hrs	11 %
Idle Hrs		15.9 Hrs	9 %
Opt Att Hrs	and the second se	62.5 Hrs	37 %
Crane Mode Hrs		0 Hrs	0.96

Latest location

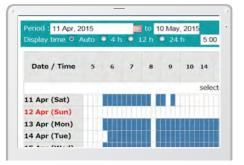
13

Work data

Operating Hours

• A comparison of operating times of machines at multiple locations shows which locations are busier and more profitable.

• Operating hours on site can be accurately recorded, for running time calculations needed for rental machines, etc.



Daily report

Maintenance Data and Warning Alerts

Machine Maintenance Data

Provides maintenance status of separate machines operating at multiple sites.
Maintenance data is also relayed to KOBELCO service personnel, for more efficient planning of periodic servicing.

Fuel Consumption Data

• Data on fuel consumption and idling times can be used to indicate improvements in fuel consumption.

Working Hrs

2:06

0:00

169:19

171:25

Total Fuel

Consumption

24.5 L

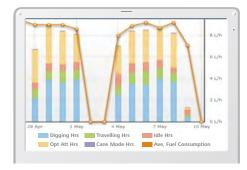
0.0 L

1489.7 L

1514.2 L

Graph of Work Content

• The graph shows how working hours are divided among different operating categories, including digging, idling, travelling and optional operations.



Work status

Fuel consumption

Serial No.

YH07-09721

YH07-09789

0.38/0.35

0.38/0.35 YQ13-10454

0.8/0.7 YQ13-10481

0.8/0.7

YT08-30374

Hour

Meter

734 Hr

73 Hr

960 Hr

549 Hr

Engine Oil

434

429

58

498

Work mode

H mode

S mode

E mode

TOTAL

Warning Alerts

• This system warns an alert if an anomaly is sensed, preventing damage that could result in machine downtime.

Maintenance

Model

SK135SRLC-3/SK140SRL

SK135SRLC-

3/SK140SRL

SK210LC-9

SK210LC-9

SK75SR-

Alarm Information Can Be Received through E-mail

•Alarm information or maintenance notice can be received through E-mail, using a computer or cell phone.



Daily/Monthly Reports

• Operational data downloaded onto a computer helps in formulating daily and monthly reports.

Alarm messages can be received on mobile device.

Security System

Engine Start Alarm

• The system can be set an alarm if the machine is operated outside designated time.

etting Condition	
Setting Condition Change	
Start time 20 💌 : 00 💌	
Release time 07 💌 : 00 💌	
No Working Whole Day	
Mon Tue Wed Thu Fri Sat Sun	

Area Alarm

• It can be set an alarm if the machine is moved out of its designated area to another location.

Around the current (latest) location		1 Km
Input Latitude and Longi	tude	
Latitude1		
Longitude1		
Latitude2		
Longitude2		
Мар	Clear	D
Release		

Engine start alarm outside prescribed work time

Alarm for outside of reset area

Specifications

🚺 Engine

Model	YANMAR 4TNV98CT	
Туре	Four-stroke, liquid-cooled, direct injection diesel, turbo charged, stage 4 certified	
No. of cylinders	4	
Bore and stroke	98 mm x 110 mm	
Displacement	3.318 L	
Rated power output	51.5 kW/2,100 min ⁻¹ (ISO 9249: with fan)	
	53.7 kW/2,100 min ⁻¹ (ISO 14396: without fan)	
NA	292 N.m/1,365 min ⁻¹ (ISO 9249: with fan)	
Max. torque	296 N.m/1,365 min ⁻¹ (ISO 14396: without fan)	

😵 Hydraulic system

Pump			
Туре	Variable displacement piston pumps + One gear pump		
Max. discharge flow	2 x 72.5 L/min, 1 x 19 L/min		
	Extra gear pump 1 x 48 L/min		
Relief valve setting			
Boom, arm and bucket 29.4 Mpa {300 kgf/cm ² }			
Travel circuit29.4 Mpa {300 kgf/cm²}			
Swing circuit	24.5 Mpa {250 kgf/cm ² }		
Control circuit	5.0 Mpa {50 kgf/cm ² }		
Pilot control pump	Gear type		
Main control valves	13-spool		
Oil cooler	Air cooled type		

Swing system

Swing motor	One fixed displacement piston motor	
Brake	Hydraulic; locking automatically when the swing control lever is in the neutral position	
Parking brake	Wet multiple plate	
Swing speed	11.5 min ⁻¹	
Tail swing radius	1,650 mm	
Swing torque	17 kN.m	



Travel motors	Variable displacement piston, two-speed motors	
Travel brakes	Hydraulic brake	
Parking brakes	Wet multiple plate	
Travel shoes	39 each side	
Travel speed	5.0/2.7 km/h	
Drawbar pulling force	77 kN (ISO 7464)	
Gradeability	58% {30°}	

🔁 Cab & control

Cab

All-weather, sound-suppressed steel cab mounted on the silicon-sealed viscous mounts and equipped with a heavy, insulated floor mat

Control
Two hand levers and two foot pedals for travel
Two hand levers for excavating and swing
Electric rotary-type engine throttle

Boom, arm & bucket

Boom cylinders	110 mm x 916 mm
Arm cylinder 95 mm x 839 mm	
Bucket cylinder	85 mm x 762 mm

Dozer blade

Dozer cylinder	145 mm x 189 mm	
Dimension	2,300 mm {for 450 mm shoe} (width) x 455 mm (height)*	
Working range	500 mm (up) x 500 mm (down)	

*Dozer width is changed according to the shoe width difference.

Refilling capacities & lubrications

Fuel tank	120 L	
Cooling system	12.8 L	
Engine oil	11.8 L	
Travel reduction gear	2 x 1.3 L	
Swing reduction gear 1.5 L		
Hydraulic oil tank	44 L tank oil level	
	89 L hydraulic system	



Backhoe bucket and combination

Use			Backhoe bucket		
			Standard	Narrow	
ISO heaped		m³	0.28	0.22	
Bucket capacity Struck	m ³	0.21	0.18		
Opening width With side cutter Without side cutter	With side cutter	mm	750	650	
	mm	680	580		
No. of teeth			4	4	
Bucket weight		kg	210	200	
Combination	1.87 m arm		0	0	
	2.13 m arm		\bigtriangleup	0	

 \tilde{O} Standard \tilde{O} Recommended \tilde{O} Loading only



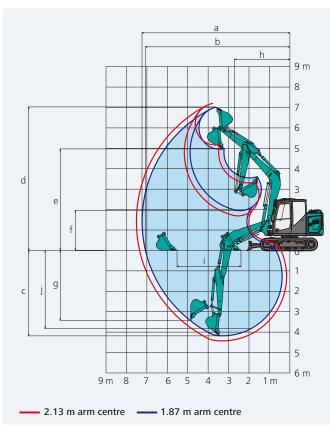
SK85MSR-7

Working ranges

	iges	Unit: m
Boom	3.5	0 m
Arm	1.87 m	2.13 m
a-Max. digging reach	7.24	7.50
b-Max. digging reach at ground level	7.07	7.34
c- Max. digging depth	4.18	4.44
d-Max. digging height	7.01	7.23
e-Max. dumping clearance	4.98	5.18
f- Min. dumping clearance	1.95	1.70
g-Max. vertical wall digging depth	3.42	3.75
h-Min. swing radius	2.73	2.80
i- Horizontal digging stroke at ground level	3.11	3.51
j- Digging depth for 2.4 m (8') flat bottom	3.82	4.12
Bucket capacity ISO heaped m ³	0.28	0.22

Digging force (ISO 6015)

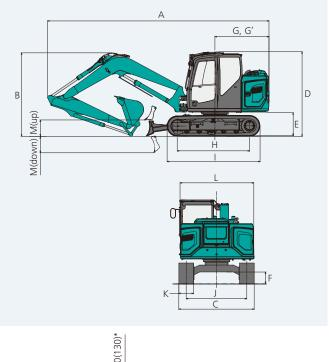
Digging force (ISO 6015)		Unit: kN
Arm length	1.87 m	2.13 m
Bucket digging force	60).3
Arm crowding force	37.0	33.6

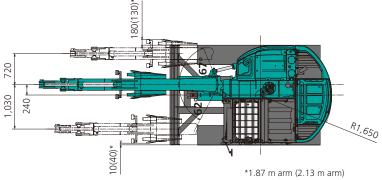


Dimensions

Ľ			Unit: mm				
Bo	oom	3.50 m					
Ar	m length	1.87 m	2.13 m				
А	Overall length	6,730	6,750				
В	Overall height (to top of boom)	2,400	2,550				
С	Overall width	2,30	0**				
D	Overall height (to top of cab)	2,5	570				
Е	Ground clearance of rear end*	720					
F	Ground clearance*	32	20				
G	Tail swing radius (add on counter weight)	1,650	(1,740)				
G'	Distance from centre of swing to rear end	1,6	50				
Н	Tumbler distance	2,2	10				
Т	Overall length of crawler	2,8	30				
J	Track gauge	1,8	50				
К	Shoe width	4	50				
L	Overall width of upperstructure	2,3	00				
М	Dozer blade (up / down)	500/	/500				

*Without including height of shoe lug **450 mm shoe



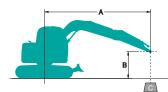


Operating weight & ground pressure

In standard trim, with standard boom, 1.87 m arm, and 0.28 m³ ISO heaped bucket

Shaped		Triple grouser sh	oes (even height)	Rubber shoes
Shoe width	mm	600	45	50
Overall width of crawler	mm	2,450	2,3	300
Ground pressure	kPa	30	38	38
Operating weight	kg	8,800	8,550	8,400

Lift capacities





A: Reach from swing centreline to arm top B: Arm top height above/below ground C: Lift capacities in Kilograms

Bucket: Without bucket Relief valve setting: 29.4 MPa {300 kgf/cm²}

SK85MSI	۲	Arm: 1.87	m Bucket:	Without cou	unterweight	: 700 kg Sh	oe: 450 mm	Dozer: Bla	de up			
	А	1.5	m	3.0 m		4.5	4.5 m 6.0		m	At max. reach		
В		ł	₫—	Ļ	—	Ļ	—	L	—		—	Radius
6.0 m	kg									*1,830	*1,830	3.44 m
4.5 m	kg					1,900	1,640			*1,420	1,280	5.19 m
3.0 m	kg			*3,280	2,980	1,830	1,570			1,150	1,000	5.95 m
1.5 m	kg					1,700	1,450	1,100	950	1,050	910	6.19 m
G.L.	kg			2,970	2,430	1,610	1,370			1,080	930	5.99 m
-1.5 m	kg	*3,950	*3,950	2,990	2,450	1,600	1,350			1,290	1,100	5.27 m
-3.0 m	kg			*2,300	*2,300					*1,760	*1,760	3.64 m

SK85MS	R	Arm: 1.87	'm Bucket:	Without cou	unterweight	: 1,050 kg +	300 kg Sh	oe: 450 mm	Dozer: Blac	de up			
	Α	1.5	m	3.0 m		4.5	m	6.0	m	A	At max. reach		
В		L	—	ł		L		L	#	L	 -	Radius	
6.0 m	kg									*1,830	*1,830	3.44 m	
4.5 m	kg					*2,040	1,950			*1,420	*1,420	5.19 m	
3.0 m	kg			*3,280	*3,280	2,170	1,880			*1,380	1,210	5.95 m	
1.5 m	kg					2,040	1,750	1,340	1,170	1,280	1,110	6.19 m	
G.L.	kg			3,590	2,960	1,950	1,670			1,320	1,140	5.99 m	
-1.5 m	kg	*3,950	*3,950	3,620	2,980	1,940	1,660			1,570	1,350	5.27 m	
-3.0 m	kg			*2,300	*2,300					*1,760	*1,760	3.64 m	

SK85MSI	۲	Arm: 2.13	n: 2.13 m Bucket: Without counterweight: 700 kg Shoe: 450 mm Dozer: Blade up									
	А	1.5	m	3.0	m	4.5	4.5 m 6.0		m	A	At max. reac	h
В		ł	#	ł	—	L	—	L	₩-	L	#	Radius
6.0 m	kg									*1,460	*1,460	3.97 m
4.5 m	kg					*1,860	1,660			*1,170	1,160	5.51 m
3.0 m	kg					1,840	1,580	1,140	990	1,070	920	6.23 m
1.5 m	kg					1,700	1,450	1,100	940	970	840	6.46 m
G.L.	kg			2,950	2,400	1,590	1,350	1,060	910	990	850	6.26 m
-1.5 m	kg	*3,420	*3,420	2,950	2,410	1,570	1,330			1,160	1,000	5.58 m
-3.0 m	kg			*2,870	2,510					*1,810	1,570	4.13 m



SK85MSF	R	Arm: 2.13	m: 2.13 m Bucket: Without counterweight: 1,050 kg Shoe: 450 mm Dozer: Blade up									
	A		m	3.0	m	4.5	4.5 m 6.0		m		At max. reach	
В		ł	—	ł	—	L	#	L	—	L	—	Radius
6.0 m	kg									*1,460	*1,460	3.97 m
4.5 m	kg					*1,860	1,810			*1,170	*1,170	5.51 m
3.0 m	kg					2,010	1,730	1,260	1,100	*1,130	1,020	6.23 m
1.5 m	kg					1,870	1,600	1,220	1,050	1,090	940	6.46 m
G.L.	kg			3,260	2,670	1,770	1,510	1,180	1,010	1,110	960	6.26 m
-1.5 m	kg	*3,420	*3,420	3,270	2,680	1,740	1,480			1,300	1,110	5.58 m
-3.0 m	kg			*2,870	2,780					*1,810	1,740	4.13 m

SK85MS	R	Arm: 2.13	rm: 2.13 m Bucket: Without counterweight: 700 kg + 300 kg Shoe: 450 mm Dozer: Blade up									
	A		m	3.0 m		4.5	m	6.0	m	At max. rea		h
В		ł	-	ł	—	L		L		L	—	Radius
6.0 m	kg									*1,460	*1,460	3.97 m
4.5 m	kg					*1,860	1,810			*1,170	*1,170	5.51 m
3.0 m	kg					2,010	1,730	1,260	1,090	*1,130	1,020	6.23 m
1.5 m	kg					1,870	1,600	1,220	1,050	1,080	940	6.46 m
G.L.	kg			3,250	2,670	1,770	1,500	1,180	1,010	1,110	950	6.26 m
-1.5 m	kg	*3,420	*3,420	3,260	2,670	1,740	1,480			1,290	1,110	5.58 m
-3.0 m	kg			*2,870	2,770					*1,810	1,740	4.13 m

SK85MS	R	Arm: 2.13	m: 2.13 m Bucket: Without counterweight: 1,050 kg + 300 kg Shoe: 450 mm Dozer: Blade up									
	А	1.5	m	3.0 m		4.5	m	6.0 m		ŀ	At max. reac	h
В		ł	₩	ł	—	L	#	L	#	ł	—	Radius
6.0 m	kg									*1,460	*1,460	3.97 m
4.5 m	kg					*1,860	*1,860			*1,170	*1,170	5.51 m
3.0 m	kg					*2,180	1,890	1,380	1,200	*1,130	1,130	6.23 m
1.5 m	kg					2,040	1,760	1,340	1,160	1,190	1,030	6.46 m
G.L.	kg			3,570	2,930	1,940	1,660	1,300	1,120	1,220	1,060	6.26 m
-1.5 m	kg	*3,420	*3,420	3,580	2,940	1,910	1,630			1,430	1,230	5.58 m
-3.0 m	kg			*2,870	*2,870					*1,810	*1,810	4.13 m

Note:

Do not attempt to lift or hold any load that is greater than these lift capacities at their specified lift point radius and heights. Weight of all accessories must be deducted from the above lift capacities.
 Lift capacities are based on machine standing on level, firm, and uniform ground. User must make allowance for job conditions such as soft or uneven ground, out of level conditions, side loads, sudden stopping of loads, hazardous conditions, experience of personnel, etc.

3. Arm top defined as lift point.

4. The above lift capacities are in compliance with ISO 10567. They do not exceed 87% of hydraulic lift capacity or 75% of tipping load. Lift capacities marked with an asterisk (*) are limited by hydraulic capacity rather than tipping load.

5. Operator should be fully acquainted with the Operator's and Maintenance Instructions before operating this machine. Rules for safe operation of equipment should be adhered to at all times. 6. Lift capacities apply to only machine as originally manufactured and normally equipped by KOBELCO CONSTRUCTION MACHINERY CO., LTD.



STANDARD EQUIPMENT

ENGINE

- Engine, YANMAR 4TNV98CT, Diesel engine with turbocharger and intercooler, Tier IV certified
- Auto Idle Stop
- Automatic engine deceleration
- Batteries (2 x 12 V 64 Ah)
- Starting motor (24 V 3.5 kW), 50 amp alternator
- Engine oil pan drain cock
- Double element air cleaner

CONTROL

- Working mode selector (H-mode, S-mode and ECO-mode)
- N&B piping (proportional hand controlled)
- Extra piping (proportional hand controlled)

SWING SYSTEM & TRAVEL SYSTEM

- Swing rebound prevention system
- Straight propel system
- Two-speed travel with automatic shift down
- Sealed & lubricated track links
- 450 mm steel shoes
- Grease-type track adjusters
- Automatic swing brake
- Dozer Blade

MIRRORS, LIGHTS & CAMERAS

- Rear view mirror, rear view camera and right side view camera
- Three front working lights (LED)

CAB & CONTROL

- Two control levers, pilot-operated
- Horn, electric
- Integrated left-right slide-type control box
- LED door light (interior)
- Coat hook
- Large cup holder
- Detachable two-piece floor mat
- GRAMMER air suspension seat with heater
- Retractable seatbelt
- Headrest
- Handrails
- Intermittent windshield wiper with double-spray washer
- Skylight
- Openable top guard (ISO 10262: 1998)
- Tinted safety glass
- Pull-type front window and removable lower front window
- Easy-to-read 10-inch LCD SCREEN multi-display monitor
- Automatic air conditioner
- Emergency escape hammer
- Radio (AUX & Bluetooth)
- 12 V converter
- Hands-free telephone
- USB port
- Multi control valve

OPTIONAL EQUIPMENT

- Various optional arms
- Wide range of shoes
- Front-guard protective structure (may interfere with bucket action)
- Additional counterweight (+300 kg)
- Cab top work LED lights (two lights)
- Mechanical suspension seat

Note: Standard and optional equipment may vary. Consult your KOBELCO dealer for specifics.

Rain visor (may interfere with bucket action)

Quick Hitch piping

- Heavier counterweight (+350 kg)
- Eagle eye view
- Additional track guide
- Lower under cover (9 mm)

Note: This catalogue may contain attachments and optional equipment that are not available in your area. And it may contain photographs of machines with specifications that differ from those of machines sold in your areas. Please consult your nearest KOBELCO distributor for those items you require. Due to our policy of continuous product improvements all designs and specifications are subject to change without advance notice. Copyright by **KOBELCO CONSTRUCTION MACHINERY CO., LTD.** No part of this catalogue may be reproduced in any manner without notice.

KOBELCO	CONSTRUCTION	MACHINERY	CO., LTD
---------	--------------	-----------	----------

5-15, Kitashinagawa 5-chome, Shinagawa-ku, Tokyo 141-8626 JAPAN Tel: +81 (0) 3-5789-2146 Fax: +81 (0) 3-5789-2135 https://www.kobelcocm-global.com/

PAN	Enquiries To: